



ABOUT

Cameo's exceptional selection of quality eyewear boasts over 70 unique designs, each available in a selection of sizes and fashionable colours.

Whether you're looking for classic frames or trendy styles, metal or plastic frames, our collection has got you covered. With such a vast and versatile range, there's truly something for everyone.

Experience the exceptional quality and unbeatable variety that Cameo has to offer.



BLOSSOM

Blossom is an oversized acetate frame defined by clean, angular lines. This style makes a modern statement while maintaining everyday wearability.

Size: 52-16-140



Blue

Teal

Wine

ame

BONNIE

Bonnie is a bold acetate design, enhanced by metal temples. This frame is sure to captivate attention for all the right reasons.

Size: 53-17-140



Navy Rose Teal

JACOB

Jacob is a refined acetate frame featuring elegant pin detailing and a keyhole bridge for a classic-meets-contemporary finish.

Size: 52-20-145



Black

Blue

Grey

ame

JESSIE

Jessie is a confident square metal frame with eye-catching cut-out browline detailing, offering contemporary style and everyday comfort

Size: 52-18-140



Black & Blue

Black & Pink

Silver & Teal

OLLIE

Ollie is a soft square acetate frame that blends gentle curves with modern simplicity.

Size: 53-18-145



Blue

Green

Grey



COMPLETE COLLECTION

Cameo

ALBERT

Albert features a lightweight metal design with a modern square shape, balancing comfort and elegance.

Size: 60-18-150



Gun

Navy


Pame

ALISTAIR

Alistair is a classic rectangular half-rim frame, perfect for customers looking for a refined look.

Size: 55-17-140





ARCHIE

The Archie frame features a bold rectangular design in a stunning acetate, offering a vibrant yet sophisticated look that stands out effortlessly.

Size: 54-17-140



Blue

Dark Tort

Grey

AUSTIN

The Austin frame frame combines modern elegance with a minimalist design. Its sleek, lightweight metal structure and subtle detailing on the arms make it both comfortable and stylish.

Size: 58-17-145



Black

Navy

AVA

The Ava frame offers a chic cat-eye silhouette in a vibrant hue, complemented by playful patterned inner temples.

Size: 48-17-135



Purple

Teal

Tort

ame





Gold

Gun

Cameo

BOB

Bob is a masculine rectangular frame. The embedded pattern along the temples offers a hint of style.

Size: 55-18-143



Brown

Gun

Navy

ame

BRAD

Brad is a modern take on an aviator style frame with a stylish double-bridge.

Size: 56-17-145



Gold

Gun

ameo

CALLUM

This supra frame exudes sophistication with its subtle colourways offering an attractive and flattering look for any wearer.

Size: 54-16-140



Black

Gun

ame

CHARLIE

Charlie is a classic but contemporary square shaped frame, that will flatter most face shapes.

Size: 49-21-140



Brown

Gun

Navy

ame

CRAIG

This masculine frame is simple in shape with chunky temples.

Size: 53-17-140



Black

Gun

Navy

ameo

ELAINE

Elaine's pretty round front is complimented by subtle tort effect tips and a choice of metallic colourways. The embossed pattern along the temples give this frame an extra bit of glam.

Size: 50-17-130



Blue

Mauve

Rose

ELISE

Elise boasts a bold design brimming with personality. Crafted with an acetate frame and enhanced by metal temples, this eye-wear is sure to captivate attention for all the right reasons.

Size: 52-16-140



Black

Purple

Red

Teal

ELIZABETH

Elizabeth is a large round eye frame with a sweet pattern around the front.

Size: 55-15-135



Brown & Crystal

Granite & Crystal

ame

ELLIE

Intricate metal frames with fantastic circular detailing on the upper temples.

Size: 50-16-130



Gold

Mauve

Pink

ameo

ENYA

Enya is a bold optical frame, featuring a distinctive geometric shape that blends modern style with a comfortable fit.

Size: 53-19-140



Green

Navy

Purple

ame

EVELYN

Thin mental frames with an intricate braided design on the temples and a colour block finish on the temple tips.

Size: 51-17-130







Grape

Lilac


Rose



FLORENCE

Florence brings a colourful twist on the classic metal frame: with an oversized rim shape complemented by colour pops on the twisted effect temple.

Size: 53-17-140



FREYA

Freya features bold rims and temple tips, with sleek metal temples with some subtle detailing.

Size: 53-16-140



Grey

Purple

Teal

ame

GRACE

Grace is a modern half-rim optical frame, combining elegance with everyday comfort.

Size: 53-17-135





HEIDI

Heidi's narrow eccentric shape and subtle patterns provides a quirky look for any wearer.

Size: 52-16-125 & 54-16-125



Brown & Crystal

Pink & Crystal

ISLA

Isla is a bold, feminine frame, perfect for those seeking a stylish yet timeless look.

Size: 50-16-135



Dark Blue

Havana


Purple

amer

JACK

Jack is a bold frame with distinctive clear temples, combining classic elegance with a modern twist.

Size: 52-16-145



ameo

JASMINE

Jasmine has a metal core along the brow with colourful acetate frame giving a contemporary style. The rope effect temples add an interesting point of detail.

Size: 52-17-135



Black

Purple

Teal

JIM

Jim is a bold rectangle frame with chunky features, ensuring a masculine look.

Size: 53-17-140



Black

Blue

Brown

ameo

JODIE

Jodie throws us back to the 80's, with its block-coloured rims and contrasting temple tip patterns, for a bright and colourful aesthetic.

Size: 50-17-140



Purple

Teal

Pameo

JUSTINE

Justine is a bold and bright rounded square frame. Featuring two-tone acetate rims for some contemporary flair on a classic shape.

Size: 52-17-140



Dark Navy

Purple

KAREN

An outgoing choice, Karen is a petite rectangle frame featuring a unique mixture of colours.

Size: 51-16-130



Rose

ameo

LEILA

This cheerful frame has a glossy effect and tort inspired temples.

Size: 52-16-135



Blue

Champagne

ameo

LEO

Keeping with current trends of more delicate metal frames, Leo encapsulates this style but still in-keeping with the classic Cameo range aesthetic.

Size: 51-20-140



Blue

Red

Black

ame

LEWIS

Lewis is a super bold, square frame with tons of interesting features, such as contrasting patterns near the bridge and detailing on the hinges and temples.

Size: 54-17-145



Blue

Olive

Smoke

ame

LILY

Lily is a fun-loving, bold frame that's packed with colour and personality - the combination of metal temples adds a deeper layer of interest for this frame.

Size: 49-16-130



Blue & Silver

Crystal Green & Gun

Lilac & Silver

LOGAN

A bold aquare frame that is smart and stylish. Logan is in a classic masculine shape.

Size: 54-17-145



Black

Green

Navy

ame

LORRAINE

This classic frame is delicate and super feminine, featuring elegantly styled hinges.

Size: 55-16-140



Pink

Violet

ame

LOTTIE

A thin round eye frame, with a sleek tort inspired pattern across the entire frame.

Size: 48-19-130



Brown

Mauve

ame

LUNA

Add a touch of elegance to your look with these stylish oversized vibrant square frames. Luna is perfect for making a bold statement.

Size: 54-17-140



Crystal Pink

Crystal Teal

Crystal Grey

Crystal Purple Rose

MARCUS

A bold square frame, classic in style.

Size: 55-17-145



Brown

Grey

Navy

ameo

MARTHA

Martha is a soft cat eye frame, that conveys class and style.

Size: 51-16-130



Black ameo

MARTIN

Chunky and bold, this classic frame provides a touch of individuality to an otherwise understated frame.

Size: 52-18-140



Black

Grey

Navy

ame

MATT

Matt is a petite round frame that features bold colours and patterns.

Size: 59-21-140



Blue

Brown

Grey

ame



Max is a modern bold rectangular frame.

Size: 54-18-145



Black

Crystal

Grey

ameo

NEVE

Neve is a distinctive round frame with a stylish pattern and bold detailing, perfect for making a statement.

Size: 50-20-140



Green

Pink

Teal

ame

ORLA

Orla is a chic and modern frame, offering a perfect blend of elegance and personality.

Size: 53-18-140



Green

Pink

Purple

amer

PARIS


Paris is a delicate metal frame. The temples feature simple detailing with a colourful temple tip to add a pop of colour.

Size: 53-17-135









ame

PHOEBE

Phoebe features bold tort rims and temple tips, with sleek metal temples, for an attractive juxtaposition of materials.

Size: 51-18-140



Brown Multi

Purple Multi

POPPY

A bright, fun frame with tons of personality. Poppy has an acetate front for the rims and metal detailing on the temples for a modern twist.

Size: 51-17-140



Brown Multi

Grey Multi

Teal Multi

RYAN

Ryan is a masculine frame in a rounded-square shape, with subtle modern features such as the metal hinge detailing and dropped bridge.

Size: 53-18-140



Black & Silver

Gun & Silver

Navy & Silver

SASKIA

Saskia is a refined supra frame, featuring elegant metal accents and sculpted temples with contrasting inlays.

Size: 50-20-140



Gold Black

Gold Lilac

Gold Pink

SCOTT

Scott is a classic but contemporary masculine shaped frame, with the square styling of the rims and thinner temples.

Size: 54-19-145



Black

Gun

Pameo

SHANE

Shane is an ideal choice for an everyday frame - bold squared rims and intricate detailing on the temples.

Size: 54-15-145



Black

Blue

Grey

ame

SIENNA

Sienna is a quirky frame featuring patterned temples that compliment the colours on the front, to create a cohesive aesthetic across the frame.

Size: 49-17-135



Dark Purple

Green

STEPH

A fashion forward choice, Steph is an eye-catching round eye featuring enticing tort style colours with contrasting temples.

Size: 49-19-135



Brown & Lilac

Purple

TIA

Tia is a timeless design, perfect to suit any style.

Size: 49-15-135



Black

Dark Navy

Purple



CONTACT US



VISIT OUR WEBSITE:

continental-eyewear.com



EMAIL US:

sales@continental-eyewear.co.uk



PHONE US ON:

+44 (0) 151 426 3907